

CRUSHES PERFECT PRODUCT SQUEEZES YOUR COSTS

SANDVIK VERTICAL SHAFT IMPACT CRUSHER RANGE





SHAPING A SUSTAINABLE FUTURE TOGETHER

Industries need more sand and aggregates every day, yet legislation on using natural products gets ever tougher. There's a big demand for crushers that deliver perfect output while cutting cost in a sustainable way. The Sandvik VSI range supports environmental aspects and global UN climate goals. Using rock-on-rock crushing, they create excellent product and more output using less power, cutting operating expenditure by up to 50%.

When you buy from Sandvik you're buying from a company aiming to achieve a 90% circular use of materials, halve our CO₂ impact, and aspire towards zero harm to our people.

"Our aim is to eradicate the need for importing sand, and by implementing a Sandvik VSI crusher we are well on the way to achieving this goal."

HALAWA QUARRY, HAWAII

SANDVIK VSI CRUSHERS ARE IDEAL FOR

MANUFACTURED SAND

Sandvik VSI crushers deliver on the toughest demands for manufactured sand specs.

CEMENT

Using high-quality manufactured sand with constant, minimum requirements for water and cement makes cement manufacturing much more costefficient.

AGGREGATE FOR ROAD SURFACES

Aggregate from Sandvik VSI crushers reduces traffic noise and meets the highest quality specifications on quality and shape for fine bearing layer.

GLASS RECYCLING

Sandvik VSI crushers enable minimal contamination of product.

INDUSTRIAL MINERALS

such as brown fused alumina, zirconia, white fused alumina, quartz and more. Sandvik rockon-rock technology gives you a low cost per ton and almost zero contamination.

A VSI THAT'S BETTER BY DESIGN

Sandvik VSI crushers maximize the crushing of perfect, premium-shaped aggregates at the lowest possible cost.

A unique, patented rotor design and rock-on-rock crushing ensure a more consistent product with minimum equipment wear. This clever, simple design with fewer parts gives you higher tonnage and greater reliability using less power than any other VSI crusher.

BOOST YOUR OUTPUT LOWER YOUR COST

Sandvik VSI crushers include a patented, 3-port rotor, hopper design and Bi-Flow™ technique to create a more cost-efficient output. Fewer parts in the upper part of the rotor and a smart bearing design reduces out-of-balance forces and power consumption, achieving a lower cost per ton and greater uptime.

No other VSI crusher offers such a high output level at such a low cost.

LOWER COST PER TON
Results achieved when retrofitting
Metso/Barmac VSI crushers

"Everything that was promised was true: increased production, reduced maintenance downtime, no increase in power consumption and better quality aggregate."

Sand and gravel producer, Serbia. Had a non-Sandvik VSI that was retrofitted with a Sandvik rotor.

EASIER, MORE COST-EFFICIENT MAINTENANCE

Few wear parts and easy mounting and dismounting through the inspection door drive down maintenance costs. Superior wear parts lasting 3 times longer than standard are available when crushing more demanding material. 26%

FEWER WEAR PARTS

Compared to other leading VSI crushers

"We were so satisfied with the solution that we ordered another CV215."

Tertiary crushing stage for glass recycling, Spain. Changed from an impactor type Hazemag APK 105, to a Sandvik CV215.

PREMIUM SHAPED AGGREGATES

Perfect shape is ensured by the unique rotor and Bi-Flow™ design together with rock-on-rock crushing to meet the toughest requirements for uniform product. You can adjust gradation and output to meet the most demanding aggregate specifications.

96-97%

CUBICITY FOR 5-8 MM SIZE

Results achieved at major producer of aggregate for new, more quiet road type for German Autobahns. The standard (EN13043) calls for an average 85% cubicity and for new noise reducing surfacing the standard calls for 92% cubicity.

"The new VSI was chosen for its ability to manufacture high quality sand product of a consistent quality and possess the cubic shape desired by the concrete industry."

Sand producer for the construction industry, UK.



SAFER, BETTER WORK ENVIRONMENT

The safety interlock prevents injury to personnel, and better machine balance puts less demands on surrounding structures. Fewer and lighter wear parts and reduced vibration and noise levels all contribute to greater sustainability by increasing bearing life and decreasing wear and maintenance.



THE SANDVIK VISION FOR AN INDUSTRY-LEADING CULTURE

INNOVATIONS FOR BETTER CRUSHING

BI-FLOWTM


The hexagonal Bi-Flow hopper with Bi-Flow ports and Bi-Flow Collection plates enables perfect, controlled feed material flow. It enters the crushing chamber in the opposite direction from material leaving the rotor. The operator can adjust gradation and output using the Bi-Flow.

THREE-PORT ROTOR DESIGN

The three-port rotor design gives the most efficient and balanced solution.

No feed eye ring means less weight on the highest point of the rotor reducing out of balance forces. This patented design gives greater throughput and lower power consumption.

No tip carrier wear plates give less streaming around top and bottom rotor edges, reduced force on tip carrier, reduced operating cost and reduced metal contamination.



AUTOGENOUS CRUSHER

Rock-on-rock crushing means no wear parts are used to directly crush the material. Rock is crushed on rock. Low consumption of wear parts compared to open Rotor and Anvils where material is crushed against the crusher chamber.

INSPECTION AND MAINTENANCE DOOR

Wear parts are replaced through this hatch.

LOW IMBALANCE FORCES

Optimized design and placement of upper and lower wear plate gives reduced out of balance forces. It prevents unwanted streaming and provides a more stable rock bed and quick replacement through the inspection door.

No screws or nuts in aggressive areas mean no problems when dismantling wear parts.

RETROFITTING

THE FASTEST WAY TO GREATER PROFIT

Upgrading with a Top Half Retrofit reduces power consumption, increases crusher throughput, requires fewer wear parts, and reduces vibration levels, all to ensure greater uptime. Our patented VSI rotors fit easily into most major crushers. Wear parts are small and easily manageable with no mechanical lifting required for storage or fitting.

"We increased sand production by 17–20% and decreased cost per ton by over 50%."

Sand producer, Chile. Replaced a 840 STD Barmac rotor from Metso with a 85HP Sandvik rotor.

UP TO

50%


MORE THROUGHPUT

Compared to other leading VSI crushers.

EASY, FAST RETROFITTING

Conversion in 3 simple steps

- Remove eight bolts that locate the crushing chamber to the existing base.
- 2. Bolt the Sandvik conversion to the existing crusher base.
- 3. Add an off-the-shelf hydraulic hand pump and tank for double acting hydraulic cylinder or buy the electrically operated hydraulic rotor throttle system.



STANDARD INSTALLATION WITHIN ONE DAY

THE VSI RANGE




	CV215	CV216
Capacity	10-50 MTPH	51-121 MTPH
Motor power	55 kW	110 kW
Max feed size	40 mm	50 mm
Weight	6,000 kg	9,500 kg
Rotor	73EP	73LP

	CV217	CV218
Capacity	122-192 MTPH	193-250 MTPH
Motor power	185 kW	220 kW
Max feed size	50 mm	55 mm
Weight	9,500 kg	11,800 kg
Rotor	73LP	85HP



	CV228	CV229
Capacity	251-444 MTPH	445-600 MTPH
Motor power	2 x 185 kW	2 x 250 kW
Max feed size	55 mm	55 mm
Weight	14,800 kg	14,800 kg
Rotor	85HP	85HP

OPTIONS TO GET THE JOB DONE BETTER



MOIST MATERIAL OPTIONS

- Bi-Flow™ Acceleration Slides
- Base Water Spray Kit
- Transmission Non-Stick Liners
- Crushing Chamber Water Spray Kit

PREMIUM WEAR PARTS

Tectough range of wear parts with extended life, reducing maintenance intervals

AUTOMATIC GREASE UNIT

Automatically put the correct amount of grease into the bearing cartridge. For easy refilling of grease without contamination and minimizing air locks

SUPPORT OPTIONS

- Access stairs and platform enabling safe and easy maintenance and access to the crusher
- Skid frame that makes the crusher semi-mobile
- Long or short support legs

DISCHARGE CHUTES

Makes sure material exits the base of the crusher freely without blocking

DRIVE PULLEYS

Ability to operate the crusher at different speeds other than standard speed

ROTOR BALANCE MACHINE

Simplifies the balancing of the rotor after routine periodic repair

DUST ENCAPSULATION

Minimizes dust emissions at low or no feed, and by dry and dusty material

ELECTRICAL CONTROL PANEL

Ensures correct starting and electrical control of crushers

HIGH TEMPERATURE BEARING CARTRIDGE & GREASE

For operation in high ambient conditions (desert) or when processing hot feed

ELECTRICALLY OPERATED HYDRAULIC ROTOR THROTTLE SYSTEM

Changes ratios between rotor feed and Bi-Flow™ to adjust product grading

SANDVIK 365 EXTRA PROTECTION AND PEACE OF MIND

4 WAYS OUR LIFECYCLE SERVICES GIVE CUSTOMERS REAL VALUE

- Experts offer dedicated knowledge and experience in OEM equipment and the applications surrounding it.
- Proven and globally established optimization procedures use thousands of applications as a benchmark to find you the most efficient solutions.
- Customized training sessions and frequent on-site support foster the transfer of knowledge to staff and develop skills.
- Clear guidance leads you toward higher reliability, availability and productivity, ensuring lower operating costs.



SANDVIK 365 SERVICE AGREEMENTS

Service agreements that provide you with safer operations, low operating costs and long service life, unlocking the full potential of your crushing plant 365 days a year.





"Before the agreement, capacity was 9,000 tons per day. Now it's 15,000 tons per day."

After China Molybdenum Co. Ltd. signed a Productivity Services Agreement, they have experienced zero unplanned stops and a significant rise in productivity.

